

Key Features











Standard equipment includes

Exterior design & features

- » 18" Alloys
- » All-round Electric Windows with Driver's Auto Up & Down Function
- » Glossy Black & Satin Chrome Closed Radiator Grille
- » Black Wheel Arch Trims
- » Black with Satin Chrome Side Sill Mouldings
- » Body Coloured Bumper
- » Body Coloured Exterior Door Handles
- » Body Coloured Rear Spolier
- » Body Coloured Shark Fin Antenna
- » Chrome Window Surrounds
- » Electrically Folding & Heated Door Mirrors with Integrated Indicators Lights
- » High Gloss Black Door Mirrors
- » High Glossy Black & Satin Chrome Rear Skid Plate
- » Continental Tyres
- » Privacy Glass (Rear Windows &Tailgate)
- » Satin Chrome Window Surrounds
- » Silver Roof Rails
- » Tinted Front Glass
- » Trailer Package
- » Tyre Mobility Kit (TMK)

Lighting

- » Automatic Headlight Control
- » LED Daytime Running Lights
- » LED Front Fog Lights
- » LED Headlights with Bi-Function Projection
- » LED High Mounted Brake Light
- » LED Rear Combination Lights
- » LED Rear Fog Lights

Interior, seating & steering

- » 60:40 Split Rear Folding Seats
- » All-round Height Adjustable Head Rests
- » Artificial Leather Trimmed Steering Wheel & Gear Selector
- » Black Cloth & Artificial Leather Seats» Centre Console with Storage Box and
- Sliding Armrest

 » Driver & Front Passenger Seat Height
- Adjuster

 » ISOFIX Child Seat Top Tethers &
- » ISOFIX Child Seat Top Tethers & Anchor Fixings (Outer Rear Seats)
- » Metal Floor Pedals

Multimedia & information

- » 12V Power Socket Luggage Area
- » 4.2" Integrated LCD Driver Display
- » 6-Speaker Audio System
- » 8" Touchscreen Infotainment
- » Charging Indicator on Dashboard
- » Front USB Charge Port & 12V Power Socket in Centre Console
- » Multi-device Bluetooth® Connection with Voice Recognition & Music Streaming
- » Trip Computer Distance, Fuel/Energy Consumption, Average Speed
- » Wireless Apple CarPlay™ and Android Auto™ with Voice Control

Security

- » Child Safety Rear Door Locks
- » Door Deadlocks
- » Engine Immobiliser
- » Engine Start/Stop Button with Smart Entry System
- » Interior Door Lock/Unlock Function
- » Speed Sensing Auto Door Locking
- » Visible Vehicle Identification Number (VIN)

Driver assistance

- » Auto-dimming Rear-view Mirror
- » Drive Mode Select (EV, HEV, Sport)
- » Driver Attention Warning (DAW)
- » Electronic Parking Brake (EPB) With Auto Hold Function
 » Forward Collision Avoidance Assist
- » Forward Collision Avoidance Assist (FCA) - City/Pedestrian
- » High Beam Assist (HBA)
- » Lane Follow Assist (LFA)
- » Lane Keep Assist (LKA)
- » Low Washer Fluid Warning
- » Rain Sensing Front Wipers
- » Reverse Parking Sensors with Off-Switch
- » Reversing Camera System with Dynamic Guidelines
- » Seatbelt Reminder Warning
- » Smart Cruise Control with Stop & Go Functionality
- » Tyre Pressure Monitoring System (TPMS)

Ventilation » Air Filter

- » Automatic Window Defog System
- » Dual-zone Automatic Air Conditioning
- » Rear Ventilation Duct

Active safety system

- » Anti-Lock Braking System (ABS) with Electronic Brakeforce Distribution (FRS)
- » Electronic Stability Control (ESC) with Downhill Brake Control (DBC)
- » Hill-Start Assist Control (HAC)

Passive safety

- » All-round 3-point Seatbelts
- » Height Adjustable Front Seatbelts
- » Read Door Child Locks
- » Twin Curtain Airbags with Roll-over Sensor
- » Twin Front Airbags
- » Twin Front Side Airbags



Technical Specifications

| | 'PHEV' |
|---|-------------------|
| ENGINE | |
| ENTITE | Petrol 1.6 GDi |
| | (105ps) |
| Power (battery and engine combined) - | 141ps |
| DRIVETRAIN/MOTOR | |
| Cubic capacity | 1,580 |
| Max. power, bhp at rpm | 139 /5700 |
| Max. power, ps at rpm | 141 /5700 |
| Max. torque, Nm at rpm | 265 / 1,500~4,500 |
| 6 speed auto Dual-Clutch Transmission (DCT) | • |
| GEAR RATIOS | |
| 1st | 3.867 |
| 2nd | 2.217 |
| 3rd | 1.371 |
| 4th | 0.930 |
| 5th | 0.956 |
| 6th | 0.767 |
| Reverse | 5.351 |
| Final Gear Ratio | 4.438/ 3.227 |
| SUSPENSION & TYRES | |
| Front suspension | McPherson Strut |
| Rear suspension | Multi-Link |
| 18" tyres | 235/45 R18 |
| FUEL | |
| Fuel Type | Petrol PHEV |
| Fuel tank capacity, litres | 37 |
| REGULATED EMISSIONS | |
| Carbon Monoxide (mg/km) | 77.2 |
| Total Hydrocarbons (mg/km) | 16.61 |
| Nitrogen Oxide (mg/km) | 9.39 |
| Total Hydrocarbons + Nitrogen Oxide (mg/km) | - |
| Particulate Matter (mg/km) | 0.22 |

Technical Specifications

| | 'PHEV' |
|--|--|
| ENGINE | |
| | Petrol 1.6 GDi (105ps) |
| Power (battery and engine combined) | 141ps |
| BATTERY PACK | |
| Battery | 8.9kWh Li-ion polymer battery |
| Hybrid Type | Parallel (Transmission Mounted) |
| Electric Range EV Mode (km) (City) | 42 (54) |
| Drive Motor Max Power(kW) | 59 |
| Capacity (Ah) | 24.7 |
| Nominal Voltage (V) | 360 |
| Battery Weight (kg) | 117 |
| Number of Cells | 96 |
| Battery Position | Under boot panel - Sub Under rear seat - Main |
| CHARGING | |
| Type 2 AC Charger | AC single-phase charging up to 3.3kW |
| AC Charge Time (3.3kW) | 2hrs 15mins (0% → 100%) |
| 3-pin AC Emergency Charger | AC single-phase charging up to 2.3kW |
| 3-pin AC Emergency Charge Time (2.3kW) | 5hrs 02mins (0% → 100%) |



The XCeed



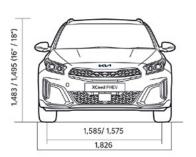
The XCeed


Please note that whilst every care has been taken to ensure that these specifications are current and correct, occasionally specification changes occur that may not be reflected in this document. Please check in the showroom and with your dealer that your chosen model has your required specification. Images are for illustrative purposes only and may not be to Irish specification.

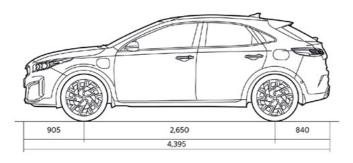
Please note that whilst every care has been taken to ensure that these specifications are current and correct, occasionally specification changes occur that may not be reflected in this document. Please check in the showroom and with your dealer that your chosen model has your required specification. Images are for illustrative purposes only and may not be to Irish specification.

Technical Specifications

| | 'PHEV' |
|---|---------------|
| MALTE FLIFT CONCLIMENTION EMISSIONS | |
| WLTP FUEL CONSUMPTION, EMISSIONS & PERFORMANCE INFORMATION | |
| Maximum speed (km/h) (EV only) | 188 (120) |
| Acceleration 0-100km/h (seconds) | 11 |
| Fuel Consumption - Low (I/100km) (g/km) | - |
| Fuel Consumption - Medium (I/100km) (g/km) | - |
| Fuel Consumption - High (I/100km) (g/km) | - |
| Fuel Consumption - Extra High (I/100km) (g/km) | - |
| Fuel Consumption - Combined (I/100km) (g/km) | - |
| Fuel Consumption - Weighted Combined (I/100km) (g/km) | 38 |
| Regulated Emission Standard | Euro-6d |
| Carbon Dioxide (CO2) Emissions (g/km) | 1.7 |
| Electric Energy Consumption, ECAC Weighted (Wh/km) | 132 |
| Electric Energy Consumption, ECAC Weighted (kWh/100km) | 13.2 |
| Electric Range, AER Weighted (km) | 42 |
| Electric Range City, AER Weighted (km) | 54 |
| DIMENSIONS, WEIGHT & CAPACITY | |
| Length (mm) | 4,395 |
| Nidth (mm) | 1,826 |
| Height (mm) | 1,490 |
| Wheelbase (mm) | 2,650 |
| Overhang front / rear (mm) | 905 / 840 |
| Head room first row / second row (mm) | 987 / 953 |
| Shoulder room first row / second row (mm) | 1,428 / 1,406 |
| _eg room first row / second row (mm) | 1,073 / 883 |
| Gross vehicle weight limit (kg) | 2,030 |
| Kerb weight (kg) | 1,635 |
| Gross train weight (kg) | 3,330 |
| Maximum braked trailer weight (kg) | 1,300 |
| Maximum un-braked trailer weight (kg) | 600 |
| Maximum tow ball weight (kg) | 100 |
| Roof load capacity (kg) | 80 |
| Luggage compartment capacity, rear seats upright (litres) | 291 |
| Luggage compartment capacity, rear seats folded (litres) | 1,243 |











Model Comparison

EXTERIOR BODY COLOURS











Casa White

Infra Red

Yuka Steel Grey

eel Grev

Lunar Silver

Penta Metal



Black Pearl

INTERIOR TRIM

PHEV - Black Cloth & Artificial Leather Seats with Blue Stitching

WHEEL DESIGN



PHEV - 18" alloy





Please note that whilst every care has been taken to ensure that these specifications are current and correct, occasionally specification changes occur that may not be reflected in this document. Please check in the showroom and with your dealer that your chosen model has your required specification. Images are for illustrative purposes only and may not be to Irish specification.

Please note that whilst every care has been taken to ensure that these specifications are current and correct, occasionally specification changes occur that may not be reflected in this document. Please check in the showroom and with your dealer that your chosen model has your required specification. Images are for illustrative purposes only and may not be to Irish specification.

All information and specifications are correct at the time of printing and are subject to change without notification. However some of the models and features shown in this brochure may vary from the models and equipment available here in Ireland. Please consult with your dealer to ensure that the vehicle you order has the specification you require. Due to the limits of the printing process, the car body colours shown may differ slightly from actual colours.

Kia Ireland, Unit A8 Calmount Park, Calmount Road, Dublin 12, Ireland

